



Short metal Valve Installation Guide





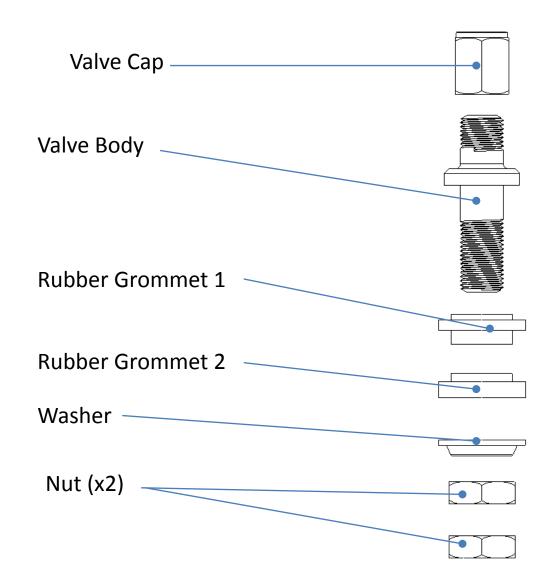
Contents

		Page
•	Valve part list	1
	Valve assembly for wheel with valve hole diameter 11.3mm	





Valve Part List

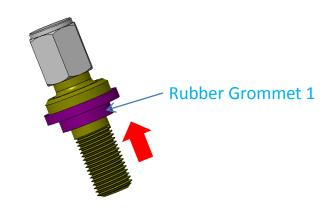




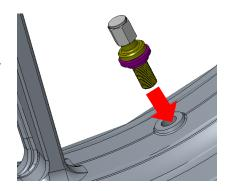


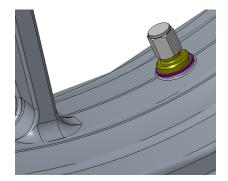
INSTALLATION

Unlock two Nuts, remove
Washer and Rubber
Grommet 2 from Valve body

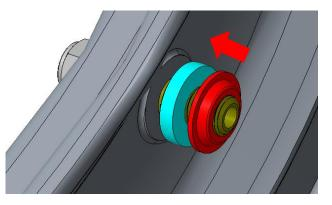


2. With Rubber Grommet 1 at Valve Body, Insert Valve Body into Rim valve hole





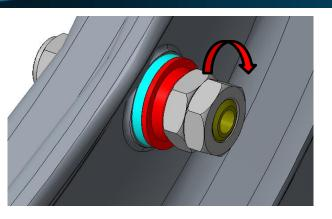
3. Insert Rubber Grommet 2 into Valve body and follow by Washer

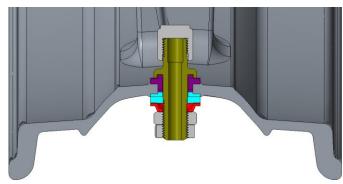




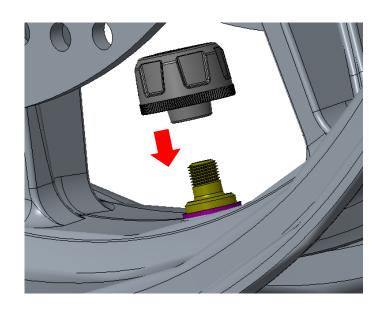


4. Lock it tight by two Nuts; but tighten one nut after the other.





5. Remove Valve Cap and install FOBO Sensor (Please follow FOBO TPMS series installation guide)



Bike Sport Rim

